# **SIMPLICITY CHUTE LINER®**

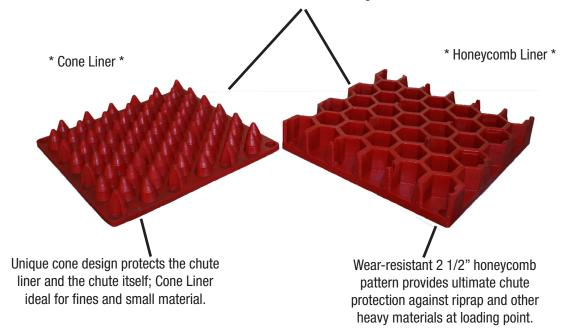



Low Maintenance

Corrosion Resistant

Fast Delivery

Wear-resistant polyurethane easily bolts at impact points on chute or screen for fast mounting.





- Made of wear-resistant polyurethane.
- Outlasts traditional steel liners.
- Easily bolts at impact point on chutes or screens
- Allows material to build up on itself and provides a protective barrier for chutes and screens.
- · Significantly reduces noise.
- Available in red (R), white (W), and food grade (FG).





### WHO IS ARCH ENVIRONMENTAL?

Manufacturer and worldwide distributor of preferred bulk conveyor components since 1975.





800.553.4567 www.archenv.com

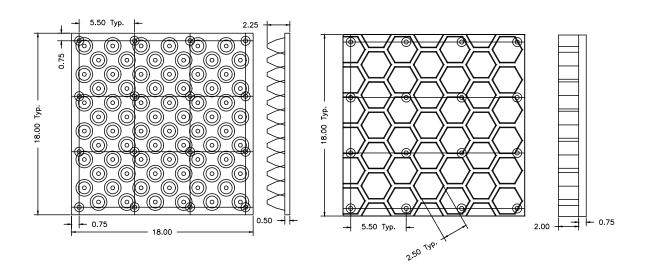
## **MECHANICAL DIVISION**

Belt Cleaners • Belt Alignment • Sealing Systems Dust Control Systems • Impact/Slider Systems

### **ELECTRICAL DIVISION**

Belt Scales • Metal Detectors • Pull Cord Switches Belt Protection Devices • Conveyor Control Systems

# **SIMPLICITY CHUTE LINER®**



MATERIAL: WEAR-RESISTANT POLYURETHANE SINGLE SIZE: 18" X 18" MOUNTING STYLE: BOLT ON

